THE LUNASCAN PROJECT - MOONWATCH - TEAM REPORT OCTOBER 4, 2011

TARGETS: SECTIONS 44,55 ALPHONSUS

MISSION PLAN:

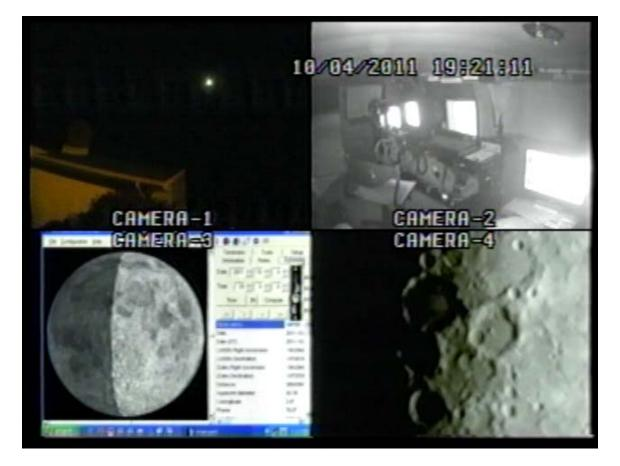
Routine scans of terminator, Ptolemaeus, Alphonsus & Arzachel. Better imaging of planet Jupiter. <u>http://www.astrosurf.com/lunascan/044dir.htm</u> <u>http://www.astrosurf.com/lunascan/055dir.htm</u>

Camera 1 mini finder switchable to CCD camera

Camera 2 Internal

Camera 3 Skyglobe graphics

Camera 4 CMOS/SSI / VMA graphics





CAMERAS:

CAMERA ONE POSITION ON QUAD * Finder: mini cam

CAMERA TWO POSITION * Internal camera

CAMERA THREE POSITION

SKYGLOBE graphics Digital to Analog Converter 2; TEP-100 Elite Pro II, aperture video VHS2

CAMERA FOUR POSITION

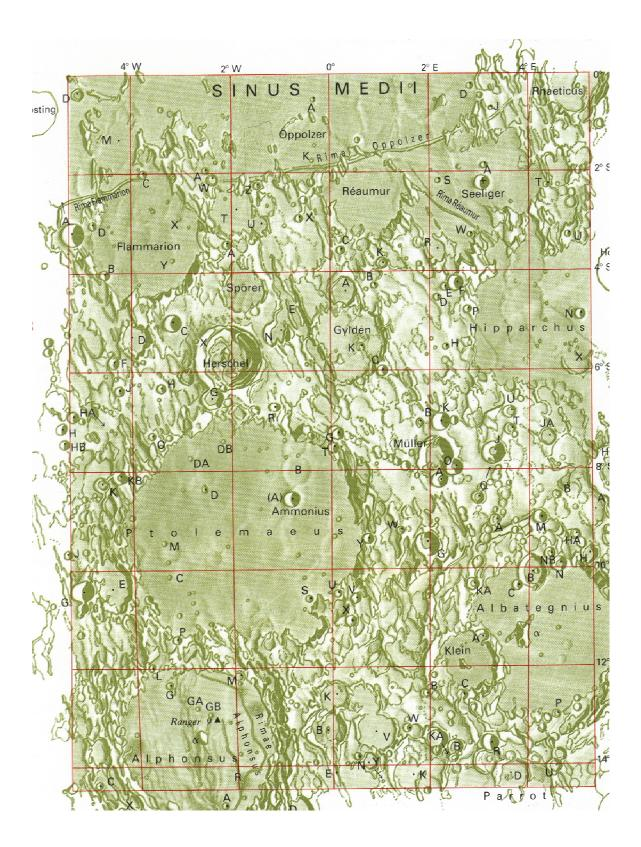
* HPS Unit 3: CMOS/SSI Camera, (Celestron Neximage Solar System Imager / complementary metal oxide semiconductor) OPTICS, prime focus. FOV= 400 NM, range 600 NM simulated (239,00/400x). Celestron, 8" 2032 mm (SSI equiv 5 mm, w/Barlow 150x) Resolution at lunar range = 0.5/0.68 =2160: 0.23 mi or 1214' VGA resolution (640x480) color ¼" CMOS chip 30 fps Compression 1420 Digital to Analog Converter 1; TEP-100 Elite Pro, aperture video DVR2

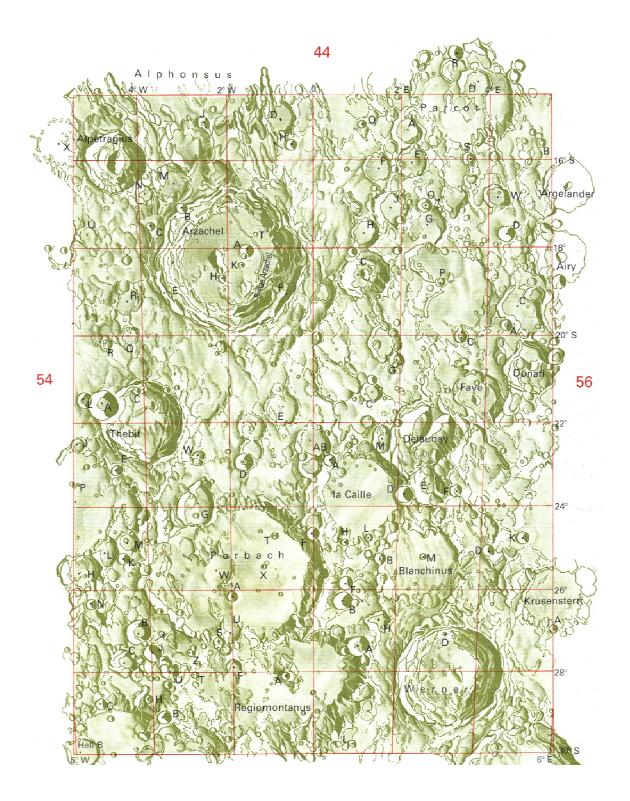
Switchable to

* VMA (Virtual Moon Atlas) graphics

CONFIG

Celestron C-8, no diagonal, hand control, battery eliminator on drive





REPORT NOTES

Analysis pending Recordings on VHS1 Quad VHS2 Not used on CMOS DVR1 DVR2

Imaging on Camera 4 was good WWV signal on DVR2 was in & out

BOS 2100

Finder power was off until plugged in, scope drive had been on battery. No finder on until 7:15 PM. Tuned in WWV

At EOS datatapes were reloaded, baffle removed from aperture for shot at Jupiter.



Frame-grabbed images http://www.astrosurf.com/lunascan/sessions/20111004/

